# THE SCHOOL BOARD OF SARASOTA COUNTY, FLORIDA

### FINANCIAL SERVICES DEPARTMENT

 $M_EM_OR_AN_DUM$ 

TO: Mitsi Corcoran, Chief Financial Officer

FROM: Lynn Peterson, Risk Manager

DATE: April 3, 2017

SUBJECT: PROPERTY INSURANCE RENEWAL, Effective 05/01/2017

## Background:

The Florida property insurance markets have continued with the trend of the last three years with abundant capacity resulting in lower insurance rates for 2017. The primary reasons for the decrease include mild US and global loss experience from mid-2013 through 2016 and an increase of capacity in the marketplace creating competitive rate reductions and broadened terms and conditions. Although rates are favorable for 2017, they appear to be leveling out when compared to the prior 12 month period.

## Renewal:

Table 1-A below summarizes the expiring program and the renewal program. The renewal program provides for 100% insured program with no Self-Insured retention beyond the deductible to the limit of \$125 million. The continued rate reductions allowed for an enhancement of the program by increasing significant sub-limit improvements and policy wording as seen in Table 1-B. Although the rate decreased, the premium will increase due to the increase in the Insurable Values. Insurable Values increased due to the increase in the construction cost per square foot. The Property Insurance Program will continue to include a Stand-Alone Terrorism Policy with a rate reduction of 24.76%

#### TABLE 1-A

	2016-2017 Expiring Program	May 1, 2017 Renewal	Difference +/-	Percentage Change
Rate per \$100 of Insurable Values	\$0.1687	\$0.15485	0139	-8.21%
Rate per \$100 of Loss Limit	\$1.8034	\$1.8877	.0843	4.67%
Insurable Values	\$1,336,327,157	\$1,523,787,342	\$187,460,185	14.03%
Policy Loss Limits	\$125,000,000	\$125,000,000	0.00	0.00%
Total Premium	\$2,254,255	\$2,359,586	\$105,331	4.67%
Total Premium with Stand-Alone Terrorism Policy	\$2,281,755	\$2,383,855	\$102,100	4.47%

The renewal premiums plus regulatory charges total \$2,396,451.08

TABLE 1-B

Coverage	Expiring Sublimit	Renewal Sublimit
Flood per occurrence at special flood hazard areas	\$15,000,000	\$25,000,000
Flood per occurrence non- special flood areas	\$25,000,000	\$35,000,000
Emergency Vacating Expenses	No Coverage	\$1,000,000
Lost Keys or Key Systems	No Coverage	\$250,000 with \$25,000 deductible
Interest Expense	No Coverage	\$1,000,000
Relocation Expense	No Coverage	\$1,000,000 (180 Days)
Named Storm Deductible	3% per Unit of Insurance at buildings included in loss subject to per occurrence minimum \$250,000 deductible and a maximum deductible of \$25,000,000	3% per Unit of Insurance at buildings included in loss subject to per occurrence minimum \$250,000 deductible and a maximum deductible of \$15,000,000

# **Recommendation**:

The renewal has a total cost of \$2,396,451.08 (premium + regulatory charges + Stand-Alone Terrorism Policy). The renewal will allow the district to remain at the \$125 million policy limit, increase multiple policy sub-limits, lower the named storm maximum deductible and provide for terrorism coverage while realizing an 8.21% property rate reduction and a 24.76% terrorism rate reduction. The overall premium increase of \$102,000 is due to the increase in construction costs per square foot for the insured property.

If you have any further questions, please let me know.

Attachments

THE SCHOOL BOARD OF SARASOTA COUNTY FLORIDA Property & Terrorism Insurance Premium Breakdown Policy Term: 05/01/2017 - 05/01/2018

ltem	2016-2017	2017-2018	% Change
Insurable Value	\$1,336,327,157	\$1,523,787,342	14.03%
Capacity	\$125,000,000	\$125,000,000	0.00%
Property	\$2,254,255	\$2,359,586	4.67%
Property Rate	\$0.16870	\$0.15485	-8.21%
Terrorism	\$27,500	\$24,269	-11.75%
Terrorism Rate	0.00206	0.00155	-24.76%

#### PROPERTY - \$125M Limit

Carrier, Wholesaler, MGA	Capacity	Participation		Layer Premium			Commission %	Com	nmission \$	Taxes, Fees, Surcharges			Total Premium
AmWINS Brokerage of Florida, LLC	\$ 3,812,500	15.25%	\$	1,053,289	\$	160,627	8.305%	\$	13,340	\$ 4.00	\$ -	\$	160,631.00
AmWINS Brokerage of Florida, LLC	\$ 5,000,000	20.00%	\$	1,350,290	\$	270,058	8.250%	\$	22,280	\$ 4.00	\$ -	\$	270,062.01
Willis Group Limited, London	\$ 1,125,000	2.25%	\$	1,785,366	\$	40,171	8.000%	\$	3,214	\$ 4.00	\$ -	\$	40,174.73
Westport Insurance Corporation	\$ 10,000,000	10.00%	\$	2,696,827	\$	269,683	8.000%	\$	21,575	\$ 4.00	\$ -	\$	269,686.70
AmRisc LP	\$ 10,000,000	10.00%	\$	2,201,199	\$	220,120	8.250%	\$	18,160	\$ 12.00	\$ 2,500.00	\$	222,631.89
Tokio Marine America	\$ 5,000,000	5.00%	\$	2,316,076	\$	115,804	8.250%	\$	9,554	\$ 4.00	N/A	\$	115,807.81
Ironshore Insurancr Services, LLC	\$ 7,500,000	7.50%	\$	2,039,399	\$	152,955	8.120%	\$	12,420	\$ 4.00	N/A	\$	152,958.94
AmWINS Brokerage of Florida, LLC	\$ 5,000,000	5.00%	\$	2,351,585	\$	117,579	8.250%	\$	9,700	\$ 4.00	N/A	\$	117,583.25
											1	<u> </u>	
Starr Specialty Lines Insurance Agency, LLC	\$ 12,500,000	10.00%	\$	2,250,000	\$	225,000	8.000%	\$	18,000	\$ 12.00	\$ 10,000.00	\$	235,012.00
AmWINS Brokerage of Florida, LLC	\$ 6,250,000	5.00%	\$	2,448,071	\$	123,404	8.250%	\$	10,098	\$ 12.00	\$ -	\$	123,415.56
AmWINS Brokerage of Florida, LLC	\$ 12,500,000	10.00%	\$	2,350,148	\$	235,015	8.250%	\$	19,389	\$ 4.00	\$ -	\$	235,018.84
AmWINS Brokerage of Florida, LLC	\$ 3,125,000	12.50%	\$	465,134	\$	58,142	8.250%	\$	4,797	\$ 4.00	\$ -	\$	58,145.69
AmWINS Brokerage of Florida, LLC	\$ 5,687,500	22.75%	\$	453,061	\$	103,071	8.250%	\$	8,503	\$ 4.00	\$ -	\$	103,075.43
								<u> </u>			1	<u> </u>	
AmWINS Brokerage of Florida, LLC	\$ 10,000,000	13.33%	\$	587,537	\$	78,338	8.250%	\$	6,463	\$ 4.00	\$ -	\$	78,342.00
AmWINS Brokerage of Florida, LLC	\$ 7,812,500	10.42%	\$	563,755	\$	58,724	8.250%	\$	4,845	\$ 4.00	\$ -	\$	58,728.00
AmWINS Brokerage of Florida, LLC	\$ 2,812,500	3.75%	\$	587,755	\$	22,041	8.250%	\$	1,818	\$ 4.00	\$ -	\$	22,044.82
Willis Group Limited, London	\$ 7,500,000	10.00%	\$	556,098	\$	55,610	8.000%	\$	4,449	\$ 4.00	\$ -	\$	55,613.76
AmWINS Brokerage of Florida, LLC	\$ 9,375,000	37.50%	\$	141,988	\$	53,246	8.250%	\$	4,393	\$ 4.00	\$ -	\$	53,249.55
	\$ 125,000,000												2,372,181.97
	Amwins Brokerage of Florida, LLC  Willis Group Limited, London  Westport Insurance Corporation  Amrisc LP  Tokio Marine America Ironshore Insurancr Services, LLC  Amwins Brokerage of Florida, LLC  Starr Specialty Lines Insurance Agency, LLC  Amwins Brokerage of Florida, LLC  Mwins Brokerage of Florida, LLC  Mwins Brokerage of Florida, LLC  Mwins Brokerage of Florida, LLC  Millis Group Limited, London	AmWINS Brokerage of Florida, LLC \$ 3,812,500  AmWINS Brokerage of Florida, LLC \$ 5,000,000  Willis Group Limited, London \$ 1,125,000  Westport Insurance Corporation \$ 10,000,000  AmRisc LP \$ 10,000,000  Tokio Marine America \$ 5,000,000  Ironshore Insurancr Services, LLC \$ 7,500,000  AmWINS Brokerage of Florida, LLC \$ 5,000,000  Starr Specialty Lines Insurance Agency, LLC \$ 12,500,000  AmWINS Brokerage of Florida, LLC \$ 12,500,000  AmWINS Brokerage of Florida, LLC \$ 3,125,000  AmWINS Brokerage of Florida, LLC \$ 3,125,000  AmWINS Brokerage of Florida, LLC \$ 10,000,000  AmWINS Brokerage of Florida, LLC \$ 7,812,500  AmWINS Brokerage of Florida, LLC \$ 7,812,500  AmWINS Brokerage of Florida, LLC \$ 7,500,000  AmWINS Brokerage of Florida, LLC \$ 7,812,500  AmWINS Brokerage of Florida, LLC \$ 7,500,000  AmWINS Brokerage of Florida, LLC \$ 7,500,000	AmWINS Brokerage of Florida, LLC \$ 3,812,500 15.25%  AmWINS Brokerage of Florida, LLC \$ 5,000,000 20.00%  Willis Group Limited, London \$ 1,125,000 2.25%  Westport Insurance Corporation \$ 10,000,000 10.00%  AmRisc LP \$ 10,000,000 10.00%  Tokio Marine America \$ 5,000,000 5.00%  Ironshore Insurancr Services, LLC \$ 7,500,000 7.50%  AmWINS Brokerage of Florida, LLC \$ 5,000,000 5.00%  Starr Specialty Lines Insurance Agency, LLC \$ 12,500,000 10.00%  AmWINS Brokerage of Florida, LLC \$ 6,250,000 5.00%  AmWINS Brokerage of Florida, LLC \$ 3,125,000 10.00%  AmWINS Brokerage of Florida, LLC \$ 3,125,000 12.50%  AmWINS Brokerage of Florida, LLC \$ 10,000,000 13.33%  AmWINS Brokerage of Florida, LLC \$ 7,812,500 10.42%  AmWINS Brokerage of Florida, LLC \$ 2,812,500 3.75%  Willis Group Limited, London \$ 7,500,000 10.00%	AmWINS Brokerage of Florida, LLC \$ 3,812,500 15.25% \$  AmWINS Brokerage of Florida, LLC \$ 5,000,000 20.00% \$  Willis Group Limited, London \$ 1,125,000 2.25% \$  Westport Insurance Corporation \$ 10,000,000 10.00% \$  AmRisc LP \$ 10,000,000 10.00% \$  Tokio Marine America \$ 5,000,000 5.00% \$  Ironshore Insurance Services, LLC \$ 7,500,000 7.50% \$  AmWINS Brokerage of Florida, LLC \$ 5,000,000 5.00% \$  Starr Specialty Lines Insurance Agency, LLC \$ 12,500,000 10.00% \$  AmWINS Brokerage of Florida, LLC \$ 12,500,000 10.00% \$  AmWINS Brokerage of Florida, LLC \$ 3,125,000 10.00% \$  AmWINS Brokerage of Florida, LLC \$ 3,125,000 12.50% \$  AmWINS Brokerage of Florida, LLC \$ 10,000,000 13.33% \$  AmWINS Brokerage of Florida, LLC \$ 7,812,500 10.42% \$  AmWINS Brokerage of Florida, LLC \$ 2,812,500 3.75% \$  Willis Group Limited, London \$ 7,500,000 10.00% \$	AmWINS Brokerage of Florida, LLC \$ 3,812,500 15.25% \$ 1,053,289   AmWINS Brokerage of Florida, LLC \$ 5,000,000 20.00% \$ 1,350,290   Willis Group Limited, London \$ 1,125,000 2.25% \$ 1,785,366   Westport Insurance Corporation \$ 10,000,000 10.00% \$ 2,696,827   AmRisc LP \$ 10,000,000 10.00% \$ 2,201,199   Tokio Marine America \$ 5,000,000 5.00% \$ 2,316,076   Ironshore Insurancr Services, LLC \$ 7,500,000 7.50% \$ 2,039,399   AmWINS Brokerage of Florida, LLC \$ 5,000,000 5.00% \$ 2,351,885    Starr Specialty Lines Insurance Agency, LLC \$ 12,500,000 10.00% \$ 2,250,000   AmWINS Brokerage of Florida, LLC \$ 6,250,000 10.00% \$ 2,350,148    AmWINS Brokerage of Florida, LLC \$ 3,125,000 12.50% \$ 465,134   AmWINS Brokerage of Florida, LLC \$ 5,687,500 22.75% \$ 453,061    AmWINS Brokerage of Florida, LLC \$ 10,000,000 13.33% \$ 587,537   AmWINS Brokerage of Florida, LLC \$ 7,812,500 10.42% \$ 563,755   AmWINS Brokerage of Florida, LLC \$ 2,812,500 3.75% \$ 587,755   Willis Group Limited, London \$ 7,500,000 10.00% \$ 556,098	AmWINS Brokerage of Florida, LLC \$ 3,812,500 15.25% \$ 1,053,289 \$ \$  AmWINS Brokerage of Florida, LLC \$ 5,000,000 20.00% \$ 1,350,290 \$  Willis Group Limited, London \$ 1,125,000 2.25% \$ 1,785,366 \$  Westport Insurance Corporation \$ 10,000,000 10.00% \$ 2,696,827 \$  AmRisc LP \$ 10,000,000 10.00% \$ 2,201,199 \$  Tokio Marine America \$ 5,000,000 5.00% \$ 2,316,076 \$  Ironshore Insurance Services, LLC \$ 7,500,000 7.50% \$ 2,039,399 \$  AmWINS Brokerage of Florida, LLC \$ 5,000,000 5.00% \$ 2,351,585 \$   Starr Specialty Lines Insurance Agency, LLC \$ 12,500,000 10.00% \$ 2,250,000 \$  AmWINS Brokerage of Florida, LLC \$ 12,500,000 10.00% \$ 2,350,148 \$  AmWINS Brokerage of Florida, LLC \$ 3,125,000 12.50% \$ 465,134 \$  AmWINS Brokerage of Florida, LLC \$ 5,687,500 22.75% \$ 453,061 \$  AmWINS Brokerage of Florida, LLC \$ 10,000,000 13.33% \$ 587,537 \$  AmWINS Brokerage of Florida, LLC \$ 7,812,500 10.42% \$ 563,755 \$  AmWINS Brokerage of Florida, LLC \$ 7,500,000 10.00% \$ 556,098 \$  AmWINS Brokerage of Florida, LLC \$ 7,812,500 10.00% \$ 556,098 \$	AmWINS Brokerage of Florida, LLC \$ 3,812,500   15.25% \$ 1,053,289 \$ 160,627 AmWINS Brokerage of Florida, LLC \$ 5,000,000   20.00% \$ 1,350,290 \$ 270,058    Willis Group Limited, London \$ 1,125,000   2.25% \$ 1,785,366 \$ 40,171    Westport Insurance Corporation \$ 10,000,000   10.00% \$ 2,696,827 \$ 269,683    AmRisc LP \$ 10,000,000   10.00% \$ 2,201,199 \$ 220,120    Tokio Marine America \$ 5,000,000   5.00% \$ 2,316,076 \$ 115,804    Ironshore Insurance Services, LLC \$ 7,500,000   7.50% \$ 2,039,399 \$ 152,955    AmWINS Brokerage of Florida, LLC \$ 5,000,000   5.00% \$ 2,351,585 \$ 117,579    Starr Specialty Lines Insurance Agency, LLC \$ 12,500,000   10.00% \$ 2,250,000 \$ 225,000    AmWINS Brokerage of Florida, LLC \$ 12,500,000   10.00% \$ 2,350,148 \$ 235,015    AmWINS Brokerage of Florida, LLC \$ 3,125,000   12.50% \$ 465,134 \$ 58,142    AmWINS Brokerage of Florida, LLC \$ 5,687,500   22.75% \$ 453,061 \$ 103,071    AmWINS Brokerage of Florida, LLC \$ 7,812,500   10.42% \$ 563,755 \$ 58,724    AmWINS Brokerage of Florida, LLC \$ 7,812,500   10.00% \$ 587,755 \$ 22,041    Willis Group Limited, London \$ 7,500,000   10.00% \$ 556,098 \$ 55,610	AmWINS Brokerage of Florida, LLC \$ 3,812,500 15.25% \$ 1,053,289 \$ 160,627 8.305% AmWINS Brokerage of Florida, LLC \$ 5,000,000 20.00% \$ 1,350,290 \$ 270,058 8.250%    Willis Group Limited, London \$ 1,125,000 2.25% \$ 1,785,366 \$ 40,171 8.000%    Westport Insurance Corporation \$ 10,000,000 10.00% \$ 2,696,827 \$ 269,683 8.000%    AmRisc LP \$ 10,000,000 10.00% \$ 2,201,199 \$ 220,120 8.250%    Tokio Marine America \$ 5,000,000 5.00% \$ 2,316,076 \$ 115,804 8.250%    Ironshore Insurance Services, LLC \$ 7,500,000 7.50% \$ 2,039,399 \$ 152,955 8.120%    AmWINS Brokerage of Florida, LLC \$ 5,000,000 5.00% \$ 2,251,000 \$ 225,000 8.000%    Starr Specialty Lines insurance Agency, LLC \$ 12,500,000 10.00% \$ 2,250,000 \$ 225,000 8.000%    AmWINS Brokerage of Florida, LLC \$ 6,250,000 10.00% \$ 2,250,000 \$ 225,000 8.000%    AmWINS Brokerage of Florida, LLC \$ 12,500,000 10.00% \$ 2,350,148 \$ 235,015 8.250%    AmWINS Brokerage of Florida, LLC \$ 3,125,000 12.50% \$ 465,134 \$ 58,142 8.250%    AmWINS Brokerage of Florida, LLC \$ 5,687,500 22.75% \$ 453,061 \$ 103,071 8.250%    AmWINS Brokerage of Florida, LLC \$ 10,000,000 13.33% \$ 587,537 \$ 78,338 8.250%    AmWINS Brokerage of Florida, LLC \$ 7,812,500 10.42% \$ 563,755 \$ 58,724 8.250%    AmWINS Brokerage of Florida, LLC \$ 7,812,500 10.42% \$ 563,755 \$ 58,724 8.250%    AmWINS Brokerage of Florida, LLC \$ 7,812,500 10.42% \$ 563,755 \$ 58,724 8.250%    AmWINS Brokerage of Florida, LLC \$ 7,812,500 10.42% \$ 563,755 \$ 58,724 8.250%    AmWINS Brokerage of Florida, LLC \$ 7,812,500 10.42% \$ 563,755 \$ 58,724 8.250%    AmWINS Brokerage of Florida, LLC \$ 7,812,500 10.00% \$ 556,098 \$ 55,610 8.000%    AmWINS Brokerage of Florida, LLC \$ 7,812,500 10.00% \$ 556,098 \$ 55,610 8.000%    AmWINS Brokerage of Florida, LLC \$ 7,812,500 10.00% \$ 556,098 \$ 55,610 8.000%    AmWINS Brokerage of Florida, LLC \$ 9,375,000 10.00% \$ 556,098 \$ 55,610 8.000%    AmWINS Brokerage of Florida, LLC \$ 9,375,000 10.00% \$ 556,098 \$ 55,610 8.000%    AmWINS Brokerage of Florida, LLC \$ 9,375,000 10.00% \$ 556,098 \$ 55,610 8.000%    AmWINS Brokerage of	AmWINS Brokerage of Florida, LLC \$ 3,812,500   15,25% \$ 1,053,289 \$ 160,627   8.305% \$ 5	AmWINS Brokerage of Florida, LLC \$ 3,812,500   15,25% \$ 1,053,289 \$ 160,627   8,305% \$ 13,340   AmWINS Brokerage of Florida, LLC \$ 5,000,000   20,00% \$ 1,350,290 \$ 270,058   8,250% \$ 22,280    Willis Group Limited, London \$ 1,125,000   2,25% \$ 1,783,366 \$ 40,171   8,000% \$ 3,214    Westport Insurance Corporation \$ 10,000,000   10,00% \$ 2,696,827 \$ 269,683   8,000% \$ 21,575    AmRisc LP \$ 10,000,000   10,00% \$ 2,201,199 \$ 220,120   8,250% \$ 18,160    Tokio Marine America \$ 5,000,000   5,00% \$ 2,316,076 \$ 115,804   8,250% \$ 9,554    Ironshore Insurance Services, LLC \$ 7,500,000   7,50% \$ 2,033,399 \$ 152,955   8,120% \$ 12,420    AmWINS Brokerage of Florida, LLC \$ 5,000,000   10,00% \$ 2,250,000 \$ 225,000   8,000% \$ 18,000    AmWINS Brokerage of Florida, LLC \$ 6,250,000   10,00% \$ 2,250,000 \$ 225,000   8,000% \$ 19,389    AmWINS Brokerage of Florida, LLC \$ 5,620,000   10,00% \$ 2,250,000 \$ 225,000   8,000% \$ 19,389    AmWINS Brokerage of Florida, LLC \$ 3,125,000   10,00% \$ 2,250,014 \$ 225,015   8,250% \$ 19,389    AmWINS Brokerage of Florida, LLC \$ 3,125,000   12,50% \$ 465,134 \$ 58,142   8,250% \$ 4,797    AmWINS Brokerage of Florida, LLC \$ 5,687,500   22,75% \$ 453,061 \$ 103,071   8,250% \$ 4,845    AmWINS Brokerage of Florida, LLC \$ 5,887,500   22,75% \$ 453,061 \$ 103,071   8,250% \$ 4,845    AmWINS Brokerage of Florida, LLC \$ 7,812,500   10,42% \$ 563,755 \$ 58,724   8,250% \$ 4,845    AmWINS Brokerage of Florida, LLC \$ 7,812,500   10,42% \$ 563,755 \$ 58,724   8,250% \$ 4,845    AmWINS Brokerage of Florida, LLC \$ 7,812,500   10,42% \$ 563,755 \$ 58,724   8,250% \$ 1,818    Willis Group Limited, London \$ 7,500,000   10,00% \$ 556,098 \$ 55,610   8,000% \$ 4,449	AmWINS Brokerage of Florida, LLC \$ 3,812,500   15.25%   \$ 1,053,289   \$ 150,627   8 305%   \$ 13,340   \$ 4.00   AmWINS Brokerage of Florida, LLC \$ 5,000,000   20.00%   \$ 1,350,290   \$ 270,058   8 250%   \$ 22,280   \$ 4.00    Westport Insurance Corporation   \$ 10,000,000   10.00%   \$ 2,696,827   \$ 269,683   8 0,00%   \$ 21,575   \$ 4.00    AmRIS Group Limited, London   \$ 1,125,000   2.25%   \$ 1,785,366   \$ 40,171   8 0,00%   \$ 3,214   \$ 4.00    Westport Insurance Corporation   \$ 10,000,000   10.00%   \$ 2,696,827   \$ 269,683   8 0,00%   \$ 21,575   \$ 4.00    Amris LIP   \$ 10,000,000   10.00%   \$ 2,201,199   \$ 220,120   8 250%   \$ 18,160   \$ 12,00    Tokio Marine America   \$ 5,000,000   5,00%   \$ 2,316,076   \$ 115,804   8 250%   \$ 9,554   \$ 4.00    Amwins Brokerage of Florida, LLC   \$ 7,500,000   5,00%   \$ 2,335,385   \$ 117,575   8 250%   \$ 9,700   \$ 4.00    Starr Specialty Lines Insurance Agency, LLC   \$ 12,500,000   10.00%   \$ 2,255,000   \$ 225,000   8 0,00%   \$ 18,000   \$ 12,00    Amwins Brokerage of Florida, LLC   \$ 12,500,000   10.00%   \$ 2,250,000   \$ 225,000   8 0,00%   \$ 18,000   \$ 12,00    Amwins Brokerage of Florida, LLC   \$ 12,500,000   10.00%   \$ 2,350,148   \$ 235,015   8 250%   \$ 10,098   \$ 12,00    Amwins Brokerage of Florida, LLC   \$ 3,125,000   12,50%   \$ 465,134   \$ 58,142   8 250%   \$ 4,797   \$ 4.00    Amwins Brokerage of Florida, LLC   \$ 12,500,000   12,50%   \$ 465,134   \$ 58,142   8 250%   \$ 4,797   \$ 4.00    Amwins Brokerage of Florida, LLC   \$ 10,000,000   13,33%   \$ 587,537   \$ 78,338   8 250%   \$ 4,797   \$ 4.00    Amwins Brokerage of Florida, LLC   \$ 7,812,500   10.00%   \$ 56,098   \$ 55,610   8 0,00%   \$ 4,449   \$ 4.00    Amwins Brokerage of Florida, LLC   \$ 7,812,500   10.00%   \$ 56,098   \$ 55,610   8 0,00%   \$ 4,449   \$ 4.00    Amwins Brokerage of Florida, LLC   \$ 7,812,500   10.00%   \$ 56,098   \$ 55,610   8 0,00%   \$ 4,449   \$ 4.00    Amwins Brokerage of Florida, LLC   \$ 7,812,500   10.00%   \$ 56,098   \$ 55,610   8 0,00%   \$ 4,449   \$ 4.00    Amwins Brokerage of Florida, LLC   \$ 7,812,500   3	AmWiNS Brokerage of Florida, LLC \$ 3,812,500   15,25%   5 1,053,289   5 160,627   8,305%   5 13,340   \$ 4,00   \$ - \$	AmWINS Brokerage of Florida, LLC \$ 3,812,500 15,25% \$ 1,053,288 \$ 160,627 8,305% \$ 13,340 \$ 4.00 \$ - \$ \$ Arrivans Brokerage of Florida, LLC \$ 5,000,000 20,00% \$ 1,350,290 \$ 270,055 8 250% \$ 22,280 \$ 4.00 \$ - \$ \$ \$ \$ \$ \$ \$ \$ \$ \$ \$ \$ \$ \$ \$ \$ \$

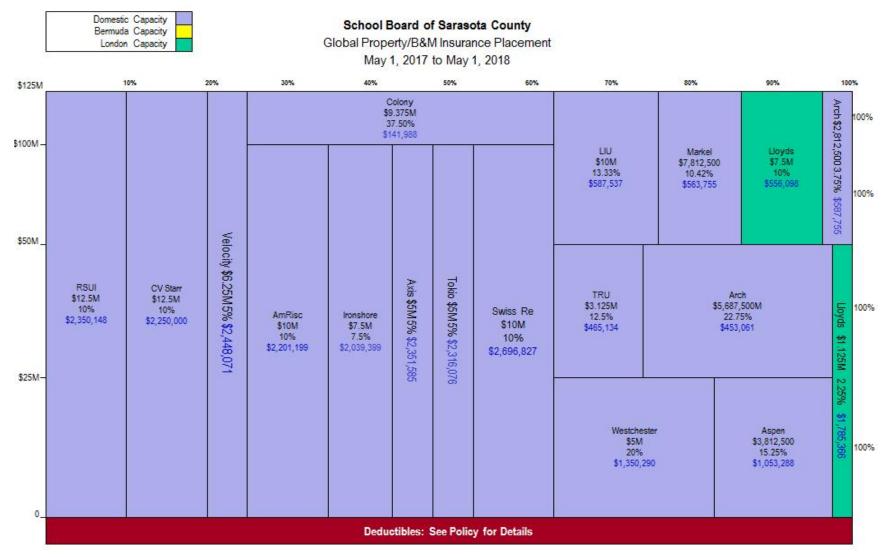
#### TERRORISM - \$100,000,000 Limit

Carrier	Carrier, Wholesaler, MGA	Capacity	Participation	Layer	Share	Commission	Com	mission	Taxes, F	ees,	Jurisdict	ional &	Total
				Premium	Premium	%		\$	Surcha	rges	Inspecti	on Fees	Premium
Lloyd's, London (Validus)	WTW Terrorism Practice	\$ 100,000,000	100.00%	\$ 24,269	\$ 24,269	8.250%	\$	2,002	\$	-	\$	-	\$ 24,269.00
TERRORISM TOTAL		\$ 100,000,000		\$ 24,269	\$ 24,269		\$	2,002	\$	-	\$	-	\$ 24,269.00

GRAND TO	OTAL					\$ 2,383,855.00		\$ 194,999.00	\$ 96.00	\$ 12,500.00	\$ 2,396,450.97	
----------	------	--	--	--	--	-----------------	--	---------------	----------	--------------	-----------------	--

# Willis Towers Watson III'IIII


# **Recommended All Risk Structure Chart**



**Total Premium = \$2,359,586** 


# Willis Towers Watson III'IIII

## **Terrorism Structure Chart**



## School Board of Sarasota County

Terrorism Insurance Placement May 1, 2016 to May 1, 2017



## THE SCHOOL BOARD OF SARASOTA COUNTY, FLORIDA

## Risk Management Office

# **Property Insurance History**

	Effective	Annual	Insurable	Loss	AOP	Wind
	Date	Premium	Values	Limit	Deductible	Deductible
_						
	07/01/1992	\$123,187	\$202,723,328	\$202,723,328	\$100,000	NONE
	07/01/1993	\$562,935	NA	\$150,000,000	\$100,000	1%
	07/01/1994	\$687,561	NA	\$150,000,000	\$100,000	1%
	07/01/1995	\$841,407	NA	\$150,000,000	\$100,000	2%
	07/01/1996	\$856,465	NA	\$150,000,000	\$100,000	2%
	07/01/1997	\$863,405	NA	\$150,000,000	\$100,000	2%
	07/01/1998	\$803,958	NA	\$185,000,000	\$100,000	2%
	07/01/1999	\$804,997	NA	\$185,000,000	\$100,000	2%
	07/01/2000	\$908,586	NA	\$185,000,000	\$100,000	2%
	07/01/2001	\$1,205,805	\$647,001,773	\$185,000,000	\$250,000	2%
	07/01/2002	\$2,561,100	\$653,823,202	\$120,000,000	\$250,000	2%
	07/01/2003	\$2,500,000	\$675,949,774	\$120,000,000	\$250,000	2%
	07/01/2004	\$1,940,000	\$704,110,123	\$120,000,000	\$250,000	2%
	07/01/2005	\$1,920,372	\$734,870,884	\$120,000,000	\$250,000	2%
(1)	07/01/2006	\$3,107,500	\$903,723,223	\$47,500,000	\$250,000	5%
(2)	05/01/2007	\$2,773,859	\$1,347,147,537	\$47,500,000	\$250,000	5%
(3)	05/01/2008	\$2,650,000	\$1,413,174,862	\$70,000,000	\$250,000	5%
(4)	05/01/2009	\$3,308,900	\$1,493,706,975	\$70,000,000	\$250,000	5%
(5)	05/01/2010	\$2,486,858	\$1,239,461,057	\$70,000,000	\$250,000	5%
(6)	05/01/2011	\$2,315,325	\$1,281,678,625	\$70,000,000	\$250,000	5%
(7)	05/01/2012	\$3,144,388	\$1,286,906,931	\$70,000,000	\$250,000	5%
(8)	05/01/2013	\$3,486,768	\$1,356,292,117	\$70,000,000	\$250,000	5%
(9)	05/01/2014	\$3,082,138	\$1,326,909,718	\$100,000,000	\$250,000	5%
(10)	05/01/2015		\$1,333,150,184	\$100,000,000	\$250,000	5%
(11)	05/01/2016		\$1,336,327,157	\$125,000,000	\$250,000	3%
(12)	05/01/2017	\$2,359,586		\$125,000,000	\$250,000	3%
Notes:		·	·	· <u>.</u>	·	

#### Notes:

- (1) The premium does not include the State of Florida assessment of \$208,365 for Citizens Property Insurance.
- (2) The premium does not include the 1% State of Florida Hurricane Assessment of \$27,738.50.
  - The policy year effective date was changed from July 1 to May 1.
- (3) The premium does not include the 1% State of Florida Hurricane Assessment and EMPA charges that total \$26,552.
- (4) The premium does not include the 2.4% State of Florida Hurricane Assessment and EMPA charges that total \$81,905.
- (5) The premium does not include the 2.4% State of Florida Hurricane Assessment and EMPA charges that total \$59,736.59.
- (6) The premium does not include the 2.7% State of Florida Hurricane Assessment and EMPA charges that total \$62,859.77.
- (7) The premium does not include the 2.3% State of Florida Hurricane Assessment and EMPA charges that total \$72,563.93.
- (8) The premium does not include the 2.3% State of Florida Hurricane Assessment and EMPA charges that total \$81,155.00.
- (9) The premium does not include the 2.3% State of Florida Hurricane Assessment, EMPA charges, inspection fees, Admitted and Excise Taxes that total \$101,913.17.
- (10) The premium does not include the 1.0% State of Florida Hurricane Assessment, EMPA charges, inspection fees, Admitted and Excise Taxes that total \$45,158.50.
- (11) The premium does not include the 1.0% State of Florida Hurricane Assessment, EMPA charges, inspection fees, Admitted and Excise Taxes that total \$18,220
- (12) The premium does not include the 1.0% State of Florida Hurricane Assessment, EMPA charges, inspection fees and Admitted total \$12,596